## 5-6-2021

What are we trying to solve – and what can we solve.

Survey Results:

- Time...don't have enough time
  - Can we solve this for others?
- Don't know about this...
  - Communication & Education
  - Functional Process
  - Clear Workflow

# Action Items:

- Put forward a realistic timeline
- Create a draft flow chart that gets updated as the task force gathers more data
- Presenting Definitions posting this front of page
- Outline funding facts what types of funding and who has the responsibility over the funding (District vs. College); what funding is considered
- Resource allocations & Planning there has to be cross over
- Good observation about the flow charts from other colleges
- Create a better method for ensuring information is shared and understood = Centralized Budget Team

Representation Questions:

- Seats
- Power of the Vote
- Check & Balances
- Communication back to the groups build in a mechanism to allow the information back to the majority without depending on the single person from a group

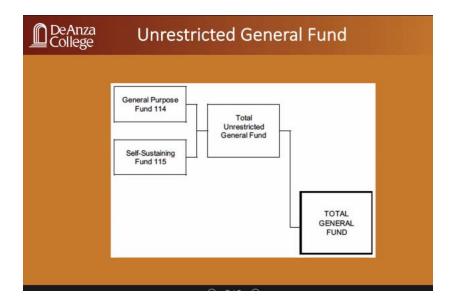
# IPBT

SSBPT (Student Services) CAS Standards - https://www.cas.edu/standards

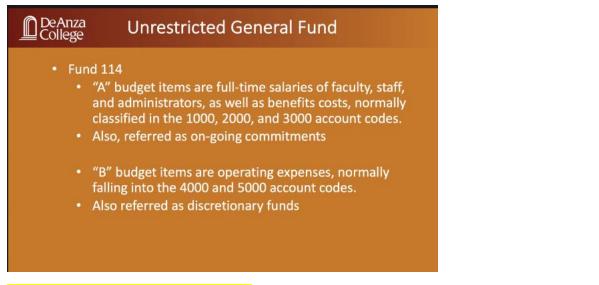
\*\*\*\*\*\*\*

# Martin Varela

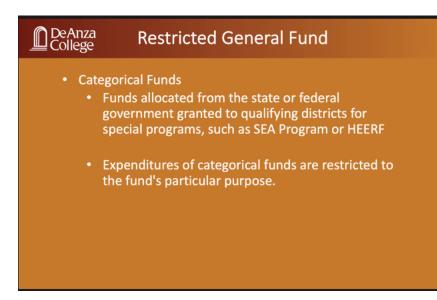
General Fund – 2 pots; unrestricted and restricted



Unrestricted (FUND 14 and FUND 15) – generate revenue/self sustaining (Facilities; Community Ed)



B budget are the campus managed funds = discretionary funds/operational



Restricted (Categorical) – Grants, FUND 121, 131 = state or federal allocations; Special Education; Federal Work Study; Campus Center Use Fee; Parking

Example of Restricted (CARES Act – HEERF)

DeAnza College		CARES Act - HEERF							
	-0-								
Funding	Campus	Award	End Date	Total Allocation	2019-20 YTD	2020-21 YTD	Projected at Year-End	Encumbrances	Balance Available (4.20.21)
HEERFI	DA DA	CARES Institutional CARES Student CARES MSI	7/20/21 4/23/21 8/9/21	3,617,629 3,617,629 29,965	36,305 1,842,462	511,516	3,069,808	240,368	2,829,440
	DA	CARES MISI	8/9/21	7,265,223	1,878,767	28,700 2,314,633	1,265 3,071,823	240,368	1,265 2,831,455
HEERF II	DA DA	CRRSSA Institutional CRRSSA Student	2/16/22 2/18/22	10,541,388 3,617,629		- 1,164,000	- 1,164,000		10,541,388 2,466,254
				14,159,017		1,164,000	1,164,000		13,007,642
HEERF III	DA DA	ARP Institutional ARP Student	9/30/23 9/30/23	12,596,000 12,596,000	-		•	-	12,596,000 12,596,000
				25,192,000					25,192,000

# District Managed:

Debt Service, Bond funds, COPS, Lease Services, CDC, Capital Projects, Scheduled Maintenance, Enterprise (bookstores, food services),

Internal Service 60 = Benefits

Trust Funds Fund 70 = Financial Aid and OPED

http://employeedata.cccco.edu/headcount\_by\_district\_19.pdf