De Anza College Office of Institutional Research and Planning

To: Alicia Cortez, SSRS Director

From: Mallory Newell, De Anza Research

Jerrick Gemena, Student Assistant

Date: 8/07/2017

Subject: SSRS Survey (FYE), Spring 2017

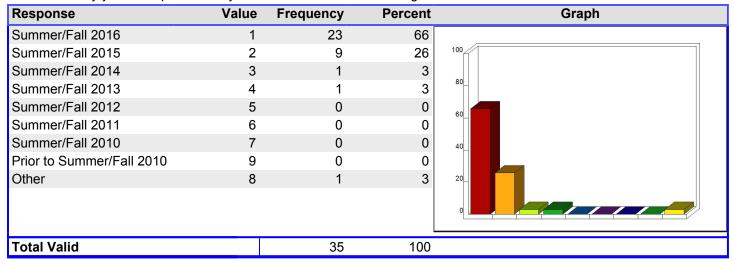
A survey of Student Success & Retention Services (SSRS) was conducted at the end of the Spring quarter in 2017. The survey was distributed to student visitors who participated in the FYE program which resulted in 36 valid respondents.

Important Highlights Include:

- 94% (34) of respondents agree/strongly agree that they received effective counseling and/or advising services in formulating an educational plan that enabled them to meet their academic goals (Question 4)
- 97% (33) of respondents agree/strongly agree that they felt welcomed and valued in their interactions with SSRS counselors and peers (Question 6).
- 94% (33) of respondents agree/strongly agree that the SSRS staff were aware of and comfortable with their ethnic, religious, and/or cultural background (Question 8).
- 89% (32) of respondents cited their reason for visiting the SSRS center as seeing a counselor, 83% (30) came to use printing services, and 78% (28) visited to use the computer lab (Question 9).
- 86% (30) of respondents participated in Summer Bridge (Question 10).
- 100% (35) of respondents are/were eligible to complete transferable English (EWRT 1A) by the spring quarter of their 1st year of enrollment into an SSRS Program (Question 11).
- 63% (22) of respondents were unable to complete transferable math (MATH 10 or other) by the spring quarter of their first year of enrollment into an SSRS Program (Question 12).
- 82% (28) of respondents agree/strongly agree that HUMA 20 or COUN 80Y was effective in helping them develop the academic strategy of study skills (Question 15).
- 82% (28) of respondents agree/strongly agree that HUMA 20 or COUN 80Y was effective in helping them develop the academic strategy of goal setting (Question 17)

Please identify your first quarter and year with SSRS/De Anza College:

Question 1



Please identify which program you have worked closely with:

Question 2

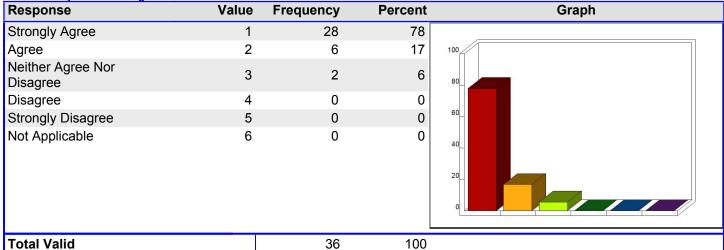
Response	Value	Frequency	Percent	Graph
FYE	1	36	100	
Puente	2	0	0	100
Umoja	3	0	0	100
				80
				60
				40
				20
				0
				FYE Puente Umoja
Total Valid		36	100	

I was able to schedule an appointment or 'drop-in' to see a counselor.

Response	Value	Frequency	Percent	Graph
Strongly Agree	1	29	81	
Agree	2	6	17	100
Neither Agree Nor Disagree	3	1	3	80_
Disagree	4	0	0	
Strongly Disagree	5	0	0	60
Not Applicable	6	0	0	20
Total Valid		36	100	

I received effective counseling and/or advising services in formulating an educational plan that enabled me Question 4

to meet my academic goals.

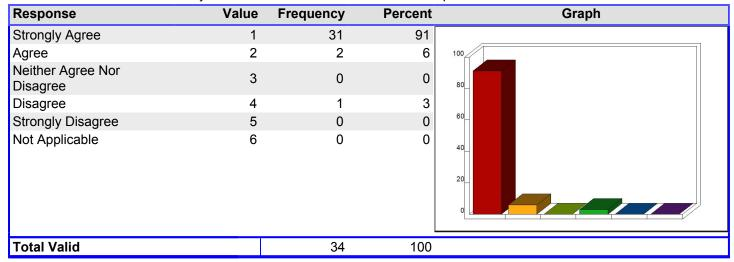


I am able to complete an Educational Plan without assistance from SSRS staff.

Response	Value	Frequency	Percent	Graph
Strongly Agree	1	18	51	
Agree	2	5	14	100
Neither Agree Nor Disagree	3	5	14	80_
Disagree	4	6	17	
Strongly Disagree	5	1	3	60
Not Applicable	6	0	0	20
Total Valid		35	100	

I felt welcomed and valued in my interactions with SSRS counselors and peers.

Question 6



There were bilingual staff available to me when I requested it.

Question 7

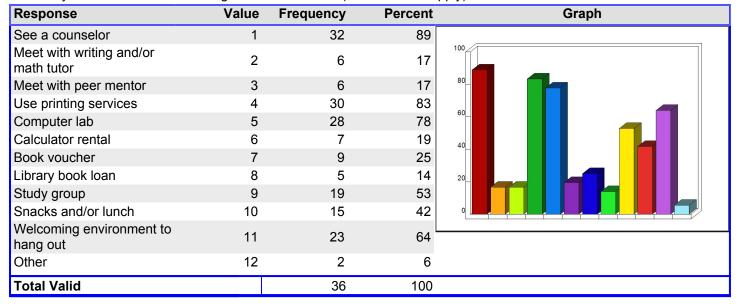
Response	Value	Frequency	Percent	Graph
Strongly Agree	1	26	74	
Agree	2	1	3	100
Neither Agree Nor Disagree	3	4	11	80
Disagree	4	0	0	
Strongly Disagree	5	1	3	60
Not Applicable	6	3	9	20
Total Valid		35	100	

SSRS staff were aware of and comfortable with my ethnic, religious, and/or cultural background.

Response	Value	Frequency	Percent	Graph
Strongly Agree	1	28	82	
Agree	2	4	12	100
Neither Agree Nor Disagree	3	1	3	80
Disagree	4	0	0	
Strongly Disagree	5	0	0	60
Not Applicable	6	1	3	20
Total Valid		34	100	

What is your main reason for visiting the SSRS Center: (Check all that apply)

Question 9

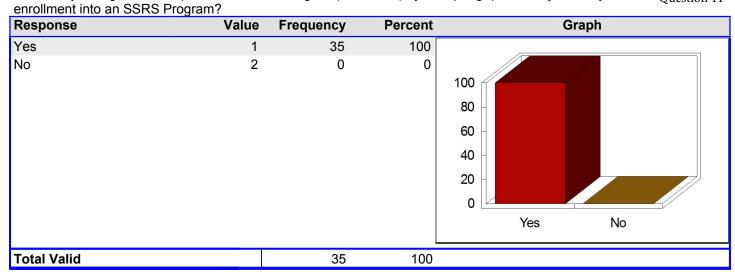


Did you participate in Summer Bridge?

Response V	'alue	Frequency	Percent	Graph
Yes	1	30	86	
No	2	5	14	100 80 60 40 20 Yes No
Total Valid		35	100	

Are/were you eligible to complete transferable English (EWRT 1A) by the spring quarter of your 1st year of

Question 11

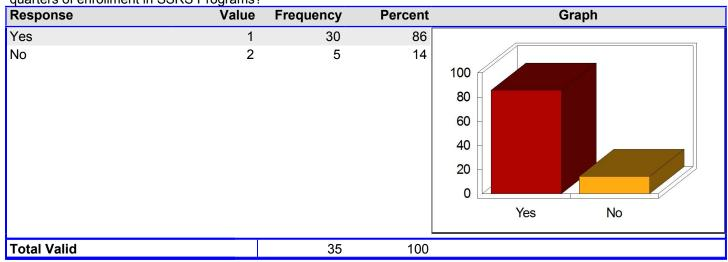


Are/were you eligible to complete transferable math (MATH 10 or other) by the spring quarter of your 1st year of enrollment into an SSRS Program?

Response	Value	Frequency	Percent	Graph
Yes	1	13	37	
No	2	22	63	100 80 60 40 20 Yes No
Total Valid		35	100	

Have you completed CLP 70: Career and Life Planning or CLP 75: Self-Assessment during your first two quarters of enrollment in SSRS Programs?

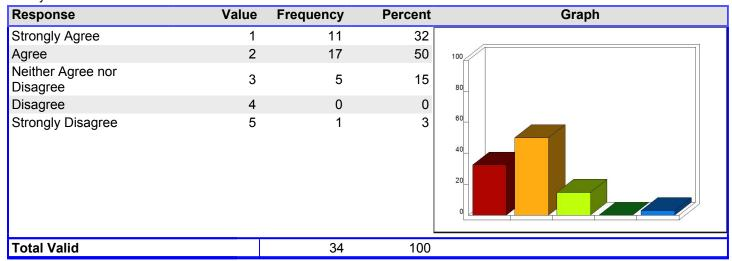
Question 13



Time Management Question 14

Response	Value	Frequency	Percent	Graph
Strongly Agree	1	14	41	
Agree	2	15	44	100
Neither Agree nor Disagree	3	4	12	80_
Disagree	4	0	0	
Strongly Disagree	5	1	3	40_20_
Total Valid		24	100	
Total Valid		34	100	

Study Skills Question 15



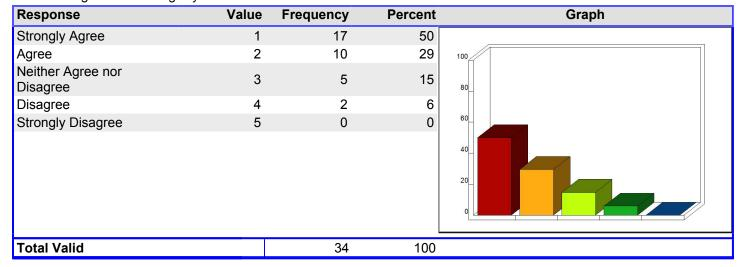
Test Taking Strategies Question 16

Response	Value	Frequency	Percent	Graph
Strongly Agree	1	11	32	
Agree	2	16	47	100
Neither Agree nor Disagree	3	4	12	80_
Disagree	4	2	6	
Strongly Disagree	5	1	3	60
				20
Total Valid		34	100	

Goal Setting Question 17

Response	Value	Frequency	Percent	Graph
Strongly Agree	1	17	50	
Agree	2	11	32	100
Neither Agree nor Disagree	3	5	15	80_
Disagree	4	0	0	
Strongly Disagree	5	1	3	20
Total Valid		34	100	

Determining Your Learning Style



SSRS Spring 2017 Responses

Question: Please identify your first quarter and year with SSRS/De Anza College:

Respondent	Response
4	winter 14

Question: Please provide additional feedback to support your response:

Respondent	Response
1	Test
22	Jorge is great.
23	Thank you to the faculty and staff at SSRS for making my first year such a great experience.
24	Thanks for all your support and guiding me through this life changing experience.
25	Too much indoctrination, need more critical thought in the classes available for FYE, Puente, Umoja
26	Good, really helpful.
27	Resources and flexible hours of availability were extremely beneficial for me!
28	None.
29	Good!!!
30	Great place to be in.
31	More snacks.
32	Always loved coming to the SSRS, always got what I needed.
35	more snacks. color printer (on special occasions).

Question: What is your main reason for visiting the SSRS Center: (Check all that apply)

Respondent	Response
1	Test
32	scantrons