De Anza College Office of Institutional Research and Planning

То:	Russell Hong, Instructor
From:	Mallory Newell, De Anza Jerrick Gemena, Student Assistant Researcher
Date:	08/08/2018
Subject:	PRCA-24 Post-Survey- Spring 2018

The PRCA Post survey was administered at the end of the course in Spring 2018. This

resulted in 286 valid responses.

Important highlights include:

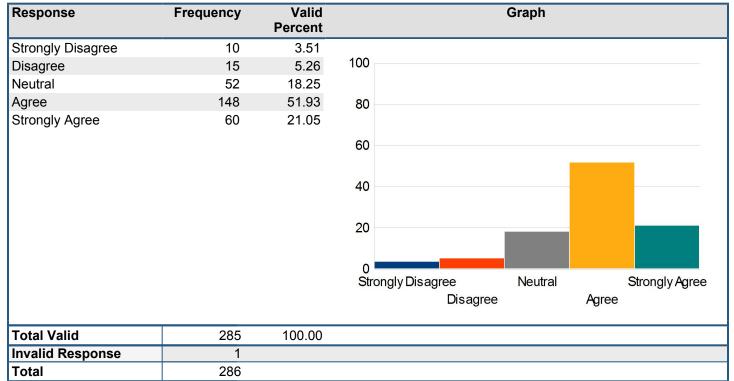
- 71% (202) of respondents like to participate in group discussions, 17% (49) are neutral and 12% (35) prefer not to participate in group discussions. (Question 1)
- 73% (208) of respondents 'agree' or 'strongly agree' that they are generally comfortable while participating in group discussions. (Question 2)
- 63% (178) of respondents 'agree' or 'strongly agree' that they like to get involved in group discussions. (Question 4)
- 63% (179) of respondents 'disagree' or 'strongly disagree' that communicating at meetings usually make them uncomfortable. (Question 11)
- 62% (175) of respondents 'disagree' or 'strongly disagree' that they are very tense and nervous during conversations. (Question 15)
- 84% (239) of respondents 'agree' or 'strongly agree' that they felt valued in this class by their instructors and peers. (Question 25)

Spring 2018 PRCA-24Post

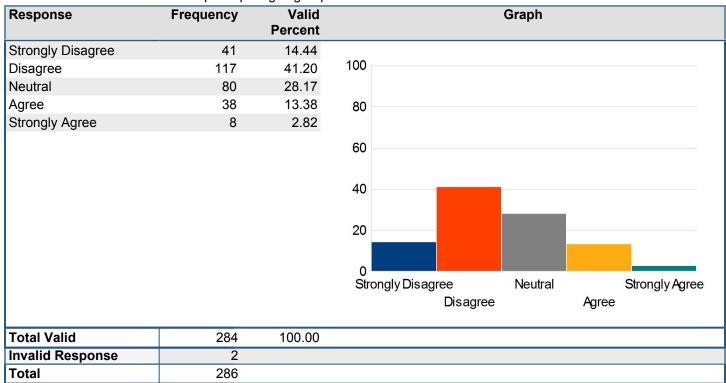
Response	Frequency	Valid Percent	Graph	
Strongly Disagree	68	23.78		
Disagree	134	46.85	100	
Neutral	49	17.13		
Agree	28	9.79	80	
Strongly Agree	7	2.45		
			60	
			40	
			20	
			0	
			Strongly Disagree Neutral Strongly Ag	ree
			Disagree Agree	
Total Valid	286	100.00		
Total	286			

1. I dislike participating in group discussions.

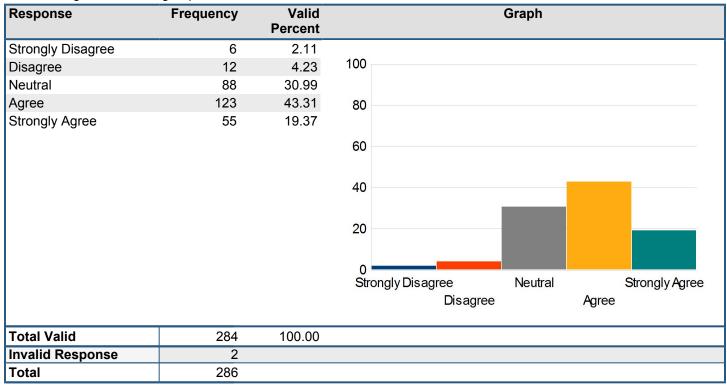
2. Generally, I am comfortable while participating in group discussions.

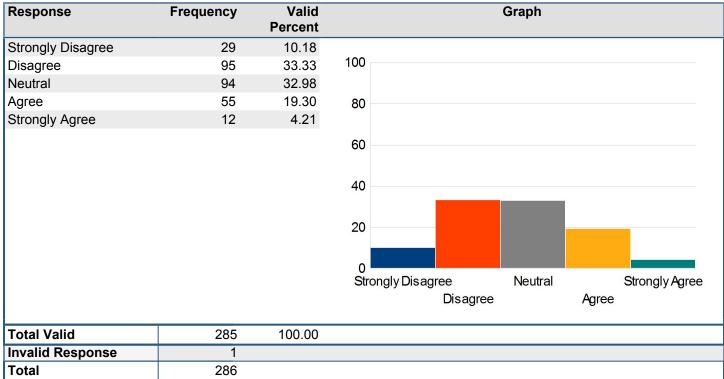


3. I am tense and nervous while participating in group discussions.

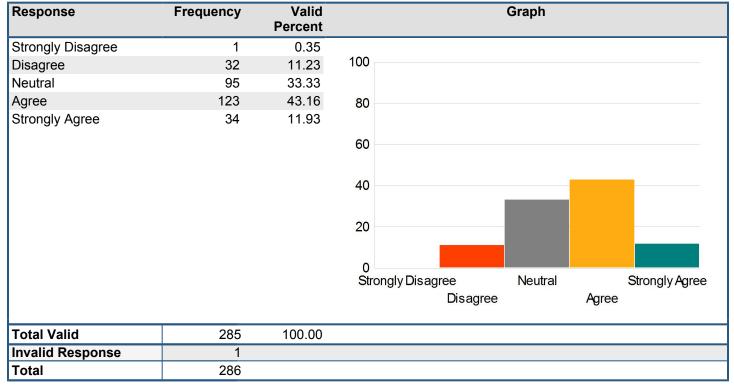


4. I like to get involved in group discussions.

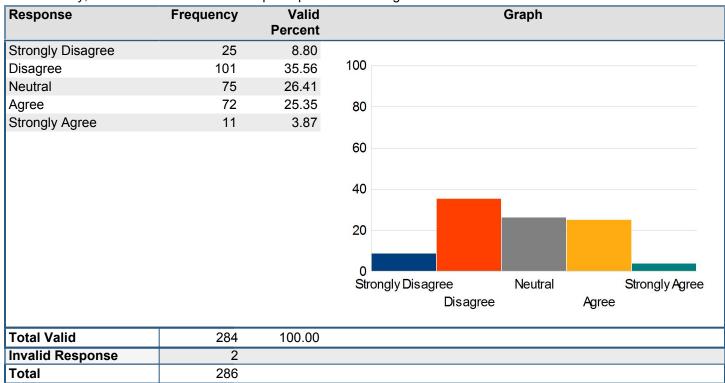




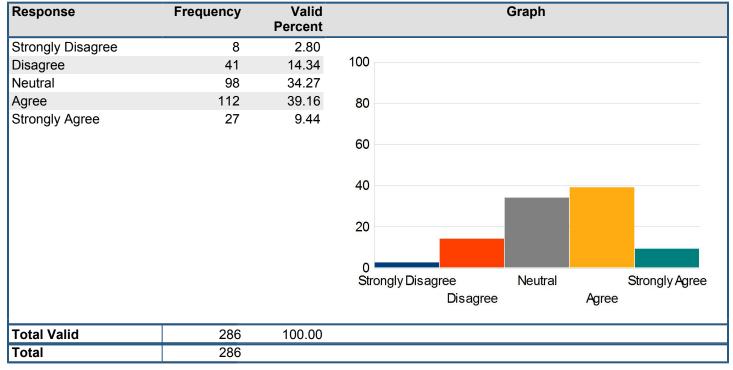
6. I am calm and relaxed while participating in group discussions.



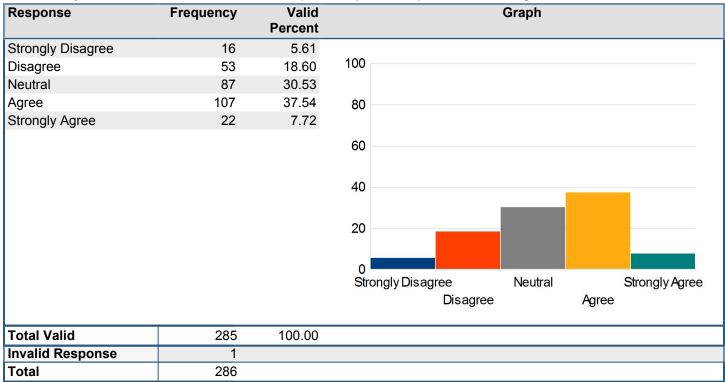
7. Generally, I am nervous when I have to participate in a meeting.



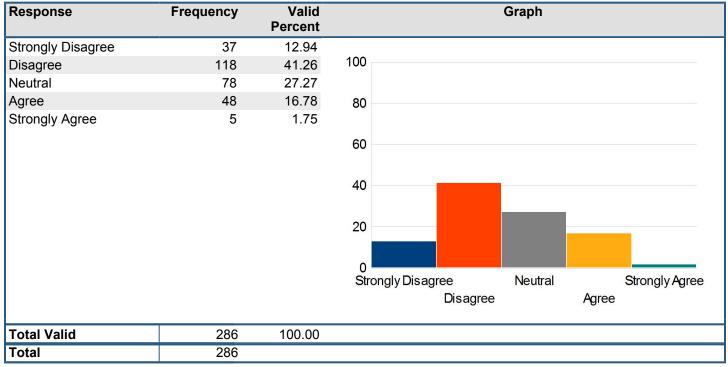
8. Usually, I am comfortable when I have to participate in a meeting.



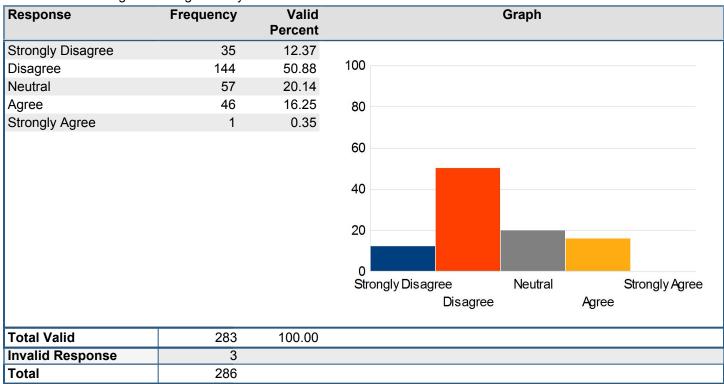
9. I am very calm and relaxed when I am called	d upon to express an opinion at a meeting.
------------------------------------------------	--------------------------------------------



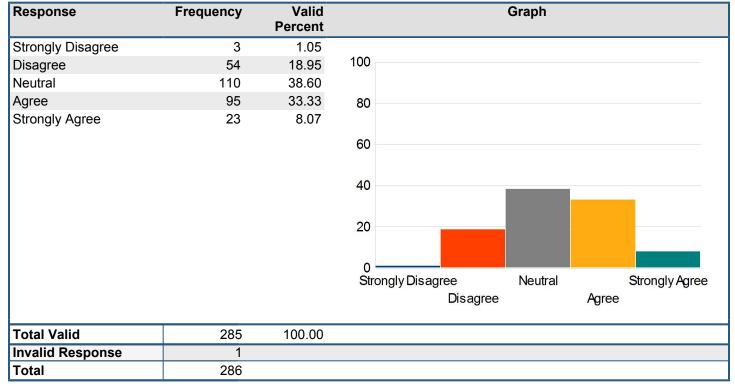
10. I am afraid to express myself at meetings.



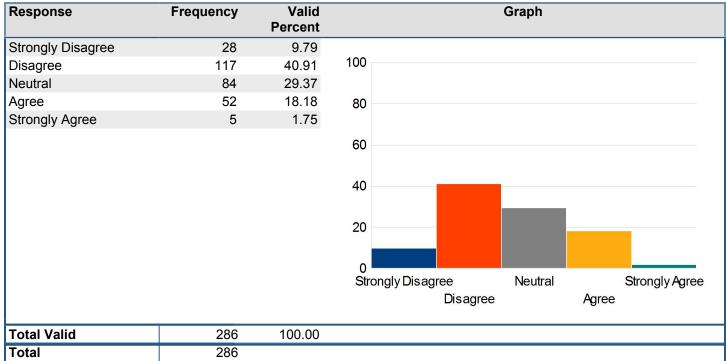
11. Communicating at meetings usually makes me uncomfortable.



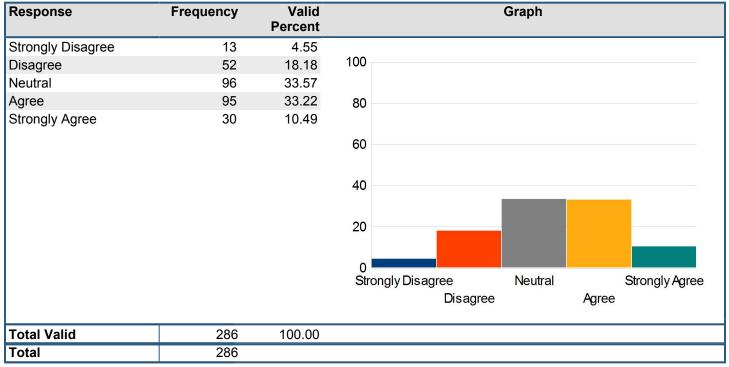
12. I am very relaxed when answering questions at a meeting.



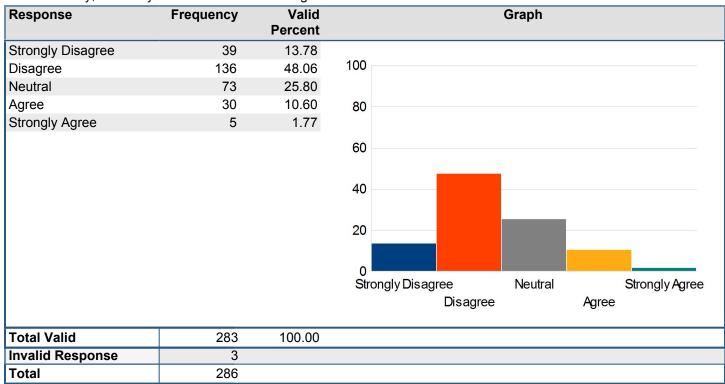
13. While participating in a conversation with a	a new acquaintance, I feel very nervous.
--------------------------------------------------	------------------------------------------



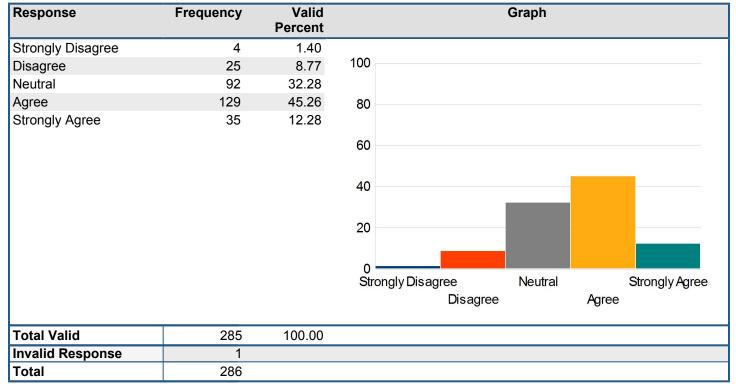
14. I have no fear of speaking up in conversations.



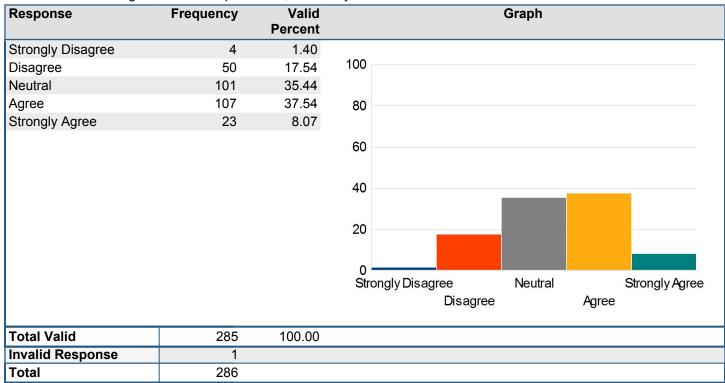
15. Ordinarily, I am very tense and nervous during conversations.



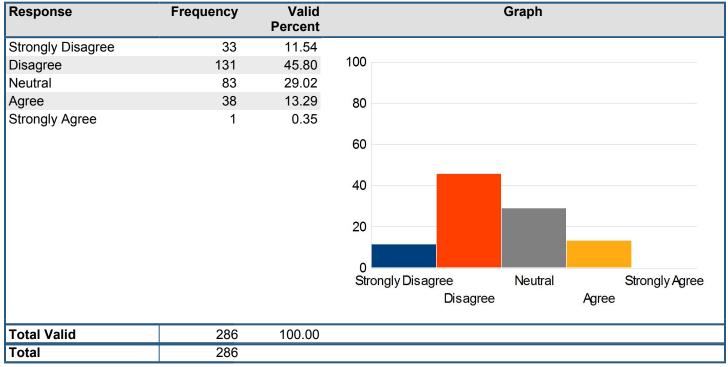
16. Ordinarily, I am very calm and relaxed during conversations.



17. While conversing with a new acquaintance, I feel very calm and relaxed.



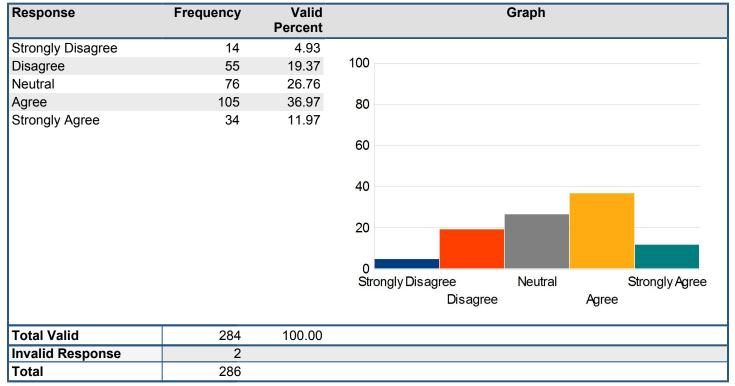
18. I am afraid to speak up in conversations.



19. I have no fear of giving a speech.

Response	Frequency	Valid Percent	Graph
Strongly Disagree	35	12.32	
Disagree	86	30.28	100
Neutral	92	32.39	
Agree	50	17.61	80
Strongly Agree	21	7.39	
			60
			40
			20
			Strongly Disagree Neutral Strongly Agree
			Disagree Agree
Total Valid	284	100.00	
Invalid Response	2		
Total	286		

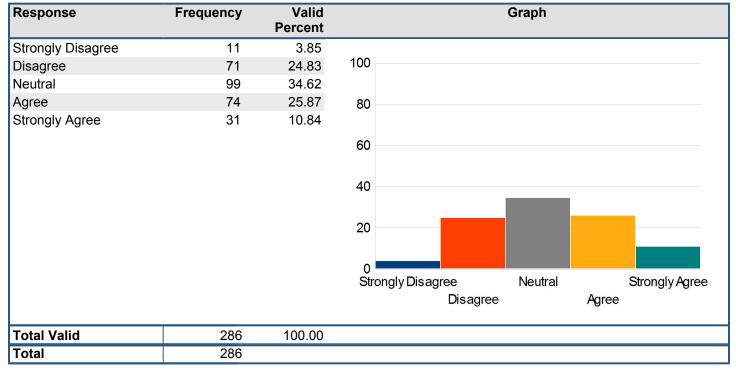
20. Certain parts of my body feel very tense and rigid while giving a speech.



21. I feel relaxed while giving a speech.

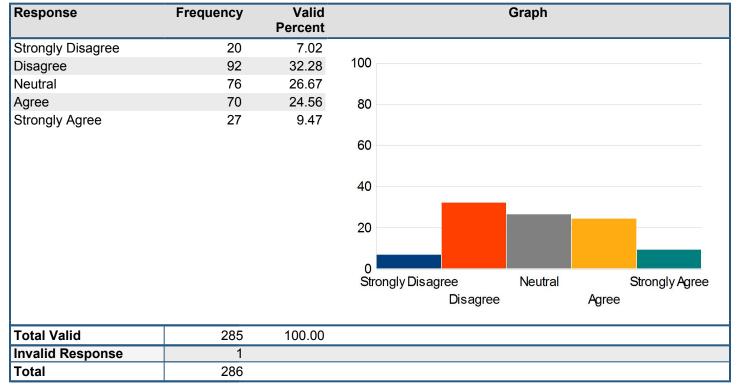
Response	Frequency	Valid Percent	Graph
Strongly Disagree	29	10.14	
Disagree	86	30.07	100
Neutral	111	38.81	
Agree	48	16.78	80
Strongly Agree	12	4.20	
			60
			40
			20
			Strongly Disagree Neutral Strongly Agree
			Disagree Agree
Total Valid	286	100.00	
Total	286		

22. My thoughts become confused and jumbled when I am giving a speech.



Response	Frequency	Valid Percent			Graph		
Strongly Disagree	4	1.40					
Disagree	39	13.64	100				
Neutral	123	43.01					
Agree	99	34.62	80				
Strongly Agree	21	7.34					
			60				
			40				
			20	_			
			0 —				
			Stron	gly Disagree	Neutral		Strongly Agree
				Disagr	ee	Agree	
Total Valid	286	100.00					
Total	286						

24. While giving a speech, I get so nervous that I forget facts I really know.



25. I felt valued and included in this speech class by my instructor and peers.

Response	Frequency	Valid Percent			Graph		
Strongly Disagree	3	1.05					
Disagree	2	0.70	100				
Neutral	41	14.39					
Agree	115	40.35	80				
Strongly Agree	124	43.51					
			60				
			40				
			20				
			0 Str	ongly Disagree	Neutral		Strongly Agree
				Disagree		Agree	
Total Valid	285	100.00					
Invalid Response	1						
Total	286						