To: Mary Anne Ifft, LSC Foundation Co-Director and Kanako Suda, Instructional

Support Specialist

From: Mallory Newell, De Anza Research

Kristina Wong, Student Assistant

Date: 04/24/2017

Subject: Listening and Speaking Center (LSC) survey, Winter 2017

A survey of Listening and Speaking Center (LSC) survey was conducted at the end of the Winter quarter in 2017. This resulted in 18 valid respondents.

Important Highlights Include:

- 89% of respondents "strongly agree" or "agree" that it was easy to register for different activities in the LSC (25a).
- 94% of respondents strongly believe the staff at the LSC was friendly and helpful (25b).
- 94% of respondents "strongly agree" or "agree" that the staff took the time to explain the services offered in the LSC (25c).
- 83% of respondents "strongly agree" or "agree" that listening and speaking skills are necessary to achieve their academic or career goals after using the LSC programs and resources (27c).
- 78% of respondents "strongly agree" or "agree" that the LSC provides important opportunities for them to practice real oral communication skills in English after using the LSC programs and resources (27d).
- 78% of respondents "strongly agree" or "agree" their English skills have improved, and 67% of respondents "strongly agree" or "agree" they have more confidence in using English (28a, 28c).

LSC survey, Winter 2017 De Anza College Research

Winter 2017 Listening and Speaking Survey Report

1. Are you an international student? *

Mean: 1.89

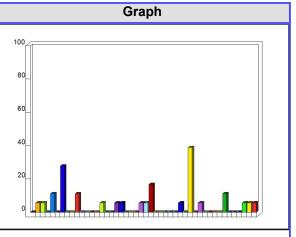
Response	Value	Frequency	Percent	Graph
Yes	1.00	2	11.11	
No	2.00	16	88.89	100 80 60 40 20 0 Yes No
Total Valid		18	100.00	

2. How did you find out about the Listening and Speaking center? *

Mean: 1.89

Response \	/alue	Frequency	Percent	Graph
Friend	1.00	4	22.22	
Instructor	2.00	12	66.67	
Other	3.00	2	11.11	100
				80
				60
				40
				20
				0
				Friend Instructor Other
			L	
Total Valid		18	100.00	

Pospones	Value	Eroguenov	Percent
Response	Value	Frequency	Percent
EWRT/READ/LART instructor	1.00	0	0.00
Speech instructor	2.00	1	5.56
World language class			5.50
instructor	3.00	1	5.56
Anderson Elaine	4.00	0	0.00
Betlach Marcy	5.00	2	11.11
Boerner Karen	6.00	0	0.00
Carobus Patricia	7.00	5	27.78
Chacko Achamma	8.00	0	0.00
Chai Christine	9.00	0	0.00
Cooper Susan	10.00	2	11.11
Culver Matthew	11.00	0	0.00
Dodd Elizabeth	12.00	0	0.00
Dubarry Michele	13.00	0	0.00
Dunlap Kathleen	14.00	0	0.00
Flores Kathy	15.00	1	5.56
Goodwin Mary Ellen	16.00	0	0.00
Gray Zena	17.00	0	0.00
Hamilton Webster	18.00	1	5.56
Heistein Gloria	19.00	1	5.56
Himes Gretchen	20.00	0	0.00
Ifft MaryAnne	21.00	0	0.00
Kohnhorst Lisa	22.00	0	0.00
Lam Clara	23.00	1	5.56
Lee Charles	24.00	1	5.56
Lee Andrea	25.00	3	16.67
Leung Kai-Cheon	26.00	0	0.00
Madigan Julie	27.00	0	0.00
Marchiano Michelle	28.00	0	0.00
Marianetti Noel	29.00	0	0.00
Marin Maria	30.00	0	0.00
Molino-Torres Alejandro	31.00	1	5.56
Newman Cheri	32.00	0	0.00
Norman Craig	33.00	7	38.89
Oman Andrew	34.00	0	0.00
Ormeno Valerie	35.00	1	5.56
Pekkain Janell	36.00	0	0.00
Peng Cynthia	37.00	0	0.00
Poggi Claudine	38.00	0	0.00
Ruumet Marika	39.00	0	0.00
Sklyar Angelina	40.00	2	11.11
Thistlethwaite Ann	41.00	0	0.00
Thot-Johnson Iris	42.00	0	0.00
Topalovic Jasmina	43.00	0	0.00
Tracey Iva	44.00	1	5.56
Wong Letty	45.00	1	5.56
Yee Linda	46.00	1	5.56
-			



Total Valid	14	77.78	
Missing	4	22.22	
Total	18	100.00	

4. Did you participate in weekly workshops (conversation, idioms, vocabulary, etc) in the Listening and Speaking Center this quarter? *

Mean: 1.28

Response	Value	Frequency	Percent	Graph
Yes	1.00	13	72.22	
No	2.00	5	27.78	100 80 60 40 20 Yes No
Total Valid		18	100.00	

8. Did you participate in any of the ESL 251 Support Workshops (Pronunciation Skills, Presentation Skills, Mean: 1.56

44.44

55.56

8

10

and/or Listening Skills) in the Listening and Speaking Center this quarter? * Response Value Frequency Percent

1.00

2.00

Graph					
100					
80					
60 40					
20					
0					

			100 80 60 40 20 0 Yes	No
Total Valid	18	100.00		

Yes

No

Response	Value	Frequency	Percent	Graph
Strongly agree	1.00	7	38.89	
Agree	2.00	2	11.11	100
Disagree	3.00	0	0.00	
Strongly disagree	4.00	0	0.00	80
N/A Dont know	5.00	0	0.00	Strongly agree Disagree N/A Dont know Agree Strongly disagree
Total Valid		9	50.00	
Missing		9	50.00	
Total		18	100.00	

9b. It helped me improve my grade in ESL 251.

Mean: 1.78

Response	Value	Frequency	Percent	Graph
Strongly agree	1.00	6	33.33	
Agree	2.00	1	5.56	100
Disagree	3.00	1	5.56	
Strongly disagree	4.00	0	0.00	80
N/A Dont know	5.00	1	5.56	60
				Strongly agree Disagree NVA Dont know Agree Strongly disagree
Total Valid		9	50.00	
Missing		9	50.00	
Total		18	100.00	

Response	Value	Frequency	Percent	Graph
Strongly agree	1.00	5	27.78	
Agree	2.00	3	16.67	100
Disagree	3.00	1	5.56	
Strongly disagree	4.00	0	0.00	80
N/A Dont know	5.00	0	0.00	Strongly agree Disagree N/A Dort know Agree Strongly disagree
Total Valid		9	50.00	
Missing		9	50.00	
Total		18	100.00	

9d. It helped me understand the class materials (lecture, textbook, and assignments) in ESL 251.

N	lean	1	1	.38

Response	Value	Frequency	Percent	Graph
Strongly agree	1.00	6	33.33	
Agree	2.00	1	5.56	100
Disagree	3.00	1	5.56	
Strongly disagree	4.00	0	0.00	80
N/A Dont know	5.00	0	0.00	60
				Strongly agree Disagree NVA Dont know Agree Strongly disagree
Total Valid		8	44.44	
Missing		10	55.56	
Total		18	100.00	

9e. It helped me improve the skills I was hoping to improve (pronunciation, presentation, or listening).

Response	Value	Frequency	Percent	Graph
Strongly agree	1.00	6	33.33	
Agree	2.00	2	11.11	100
Disagree	3.00	1	5.56	
Strongly disagree	4.00	0	0.00	80
N/A Dont know	5.00	0	0.00	Strongly agree Disagree NVA Don't know Agree Strongly disagree
Total Valid		9	50.00	
Missing		9	50.00	
Total		18	100.00	

9f. Overall, I was pleased with the workshop.

IVICAI	١.	

Mean: 1.44

Response	Value	Frequency	Percent	Graph
Strongly agree	1.00	7	38.89	
Agree	2.00	1	5.56	100
Disagree	3.00	1	5.56	
Strongly disagree	4.00	0	0.00	80
N/A Dont know	5.00	0	0.00	60
				Strongly agree Disagree NVA Dont know Agree Strongly disagree
Total Valid		9	50.00	
Missing		9	50.00	
Total		18	100.00	

11. Did you participate in any of the ESL 253 Support Workshops (Perfect Tense, Adjective Clause, and/or Sentence Variety) in the Listening and Speaking Center this quarter? * Mean: 1.72

Response Va	lue	Frequency	Percent	Graph
Yes 1	.00	5	27.78	
No 2	2.00	13	72.22	
				100
				80
				60
				40
				20
				0
				Yes No
Total Valid		18	100.00	

12a. It helped me improve my study habits.

Mean: 1

Response	Value	Frequency	Percent	Graph
Strongly agree	1.00	5	27.78	
Agree	2.00	2	11.11	100
Disagree	3.00	0	0.00	
Strongly disagree	4.00	0	0.00	80
N/A Dont know	5.00	0	0.00	Stronglyagree Disagree N/A Dont know Agree Strongly disagree
Total Valid		7	38.89	
Missing		11	61.11	
Total		18	100.00	

Response	Value	Frequency	Percent	Graph
Strongly agree	1.00	4	22.22	
Agree	2.00	2	11.11	100
Disagree	3.00	0	0.00	
Strongly disagree	4.00	0	0.00	80
N/A Dont know	5.00	0	0.00	60
				Strongly agree Disagree NVA Dont know Agree Strongly disagree
Total Valid		6	33.33	
Missing		12	66.67	
Total		18	100.00	

12c. It helped me improve my grades in other classes.

Mean: 1.40

Response	Value	Frequency	Percent	Graph
Strongly agree	1.00	3	16.67	
Agree	2.00	2	11.11	100
Disagree	3.00	0	0.00	
Strongly disagree	4.00	0	0.00	80
N/A Dont know	5.00	0	0.00	60 40 20 Stronglyagree Disagree N/A Dont know Agree Strongly disagree
Total Valid		5	27.78	
Missing		13	72.22	
Total		18	100.00	

12d. It helped me understand the class materials (lecture, textbook, and assignments) in ESL 253.

Frequency

book, and assignments) in ESL 253. Mean: 1						
Percent	Graph					
16.67						
11.11	100					
0.00						
0.00	80					
0.00	∞					
	40 20 Stronglyagree Disagree Agree Stronglydis	N/A Don't know agree				
27.78						

Strongly agree	1.00	3	16.67
Agree	2.00	2	11.11
Disagree	3.00	0	0.00
Strongly disagree	4.00	0	0.00
N/A Dont know	5.00	0	0.00

Value

Total 18 100.00

12e. It helped me improve my English grammar.

Response

Total Valid

Missing

12e. It helped me improve my English grammar.				Mean: 1.40
Response	Value	Frequency	Percent	Graph
Strongly agree	1.00	3	16.67	
Agree	2.00	2	11.11	100
Disagree	3.00	0	0.00	
Strongly disagree	4.00	0	0.00	80
N/A Dont know	5.00	0	0.00	Stronglyagree Disagree NVA Dont know Agree Strongly disagree
Total Valid		5	27.78	
Missing		13	72.22	
Total		18	100.00	

5

13

72.22

Response	Value	Frequency	Percent	Graph
Strongly agree	1.00	3	16.67	
Agree	2.00	2	11.11	100
Disagree	3.00	0	0.00	
Strongly disagree	4.00	0	0.00	80
N/A Dont know	5.00	0	0.00	60
				Stronglyagree Disagree N/A Dont know Agree Strongly disagree
Total Valid		5	27.78	
Missing		13	72.22	
Total		18	100.00	

12g. Overall, I was pleased with the workshop.

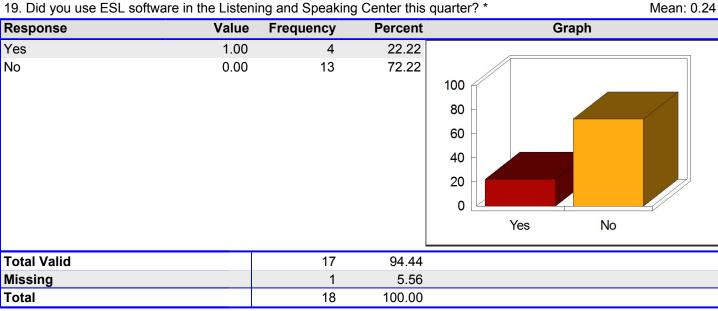
Mean: 1.40

Response	Value	Frequency	Percent	Graph
Strongly agree	1.00	3	16.67	
Agree	2.00	2	11.11	100
Disagree	3.00	0	0.00	
Strongly disagree	4.00	0	0.00	80
N/A Dont know	5.00	0	0.00	Strongly agree Disagree N/A Dont know Agree Strongly disagree
Total Valid		5	27.78	
Missing		13	72.22	
Total		18	100.00	

17. Did you participate in World Languagge Tutoring in the Listening and Speaking Center this quarter? *

Response	Value	Frequency	Percent	Graph
Yes	1.00	1	5.56	
No	2.00	17	94.44	100 80 60 40 20 Yes No
Total Valid		18	100.00	

19. Did you use ESL software in the Listening and Speaking Center this quarter? *



Mean: 1.94

22. Did you participate in Language Exchange in the Listening and Speaking Center this quarter? *

22. Did you participate in Language Exchange in the Listening and Speaking Center this quarter? *					
Response	Value	Frequency	Percent	Graph	
Yes	1.00	0	0.00		
No	0.00	17	94.44	100 80 60 40 20 0 Yes N	0
Total Valid		17	94.44		
Missing		1	5.56		
Total		18	100.00		

25a. It was easy to register for different activities in the LSC (workshop, tutoring, and/or Language Exchange) Mean: 1.67

Response	Value	Frequency	Percent	Graph
Strongly agree	1.00	10	55.56	
Agree	2.00	6	33.33	100
Disagree	3.00	1	5.56	
Strongly disagree	4.00	0	0.00	80
N/A Dont know	5.00	1	5.56	Strongly agree Disagree NVA Dont know Agree Strongly disagree
Total Valid		18	100.00	

25b. The staff was friendly an	id helpful.			Mean: 1.50
Response	Value	Frequency	Percent	Graph
Strongly agree	1.00	10	55.56	
Agree	2.00	7	38.89	100
Disagree	3.00	1	5.56	
Strongly disagree	4.00	0	0.00	80
N/A Dont know	5.00	0	0.00	Stronglyagree Disagree NVA Dont know Agree Strongly disagree
Total Valid		18	100.00	

25c. The staff took the time to explain the services offered in the LSC

Mean:	1	.83
-------	---	-----

Response	Value	Frequency	Percent	Graph
Strongly agree	1.00	11	61.11	
Agree	2.00	3	16.67	100
Disagree	3.00	2	11.11	
Strongly disagree	4.00	0	0.00	80
N/A Dont know	5.00	2	11.11	60
				Strongly agree Disagree NVA Dont know Agree Strongly disagree
Total Valid		18	100.00	

25d. The staff explained the policies and procedures for using other Student Success Center services (Skills workshop, writing and reading tutoring, etc.)

Mean: 1.83

Response	Value	Frequency	Percent	Graph
Strongly agree	1.00	11	61.11	
Agree	2.00	3	16.67	100
Disagree	3.00	2	11.11	
Strongly disagree	4.00	0	0.00	80
N/A Dont know	5.00	2	11.11	Stronglyagree Disagree N/A Dort know Agree Strongly disagree
Total Valid		18	100.00	

25e. The workshop leader / tutor was on time.

Mean: 1.72

Response	Value	Frequency	Percent	Graph
Strongly agree	1.00	11	61.11	
Agree	2.00	4	22.22	100
Disagree	3.00	1	5.56	
Strongly disagree	4.00	1	5.56	80
N/A Dont know	5.00	1	5.56	∞
				20 Strongly agree Disagree NVA Dont know Agree Strongly disagree
Total Valid		18	100.00	

25f. The workshop leader / tutor was willing to listen to my questions and concerns.

Mean:	1	.61	l
-------	---	-----	---

Response	Value	Frequency	Percent	Graph
Strongly agree	1.00	11	61.11	
Agree	2.00	5	27.78	100
Disagree	3.00	1	5.56	
Strongly disagree	4.00	0	0.00	80
N/A Dont know	5.00	1	5.56	Strongly agree Disagree NVA Dont know Agree Strongly disagree
Total Valid		18	100.00	

25g. The workshop leader / tutor was patient.

Mean: 1.56

Response	Value	Frequency	Percent	Graph
Strongly agree	1.00	12	66.67	
Agree	2.00	4	22.22	100
Disagree	3.00	1	5.56	
Strongly disagree	4.00	0	0.00	80
N/A Dont know	5.00	1	5.56	60
				20 Strongly agree Disagree NVA Dont know Agree Strongly disagree
Total Valid		18	100.00	

25h. The workshop leader / tutor helped me to identify my problem area.

Mean: 1.67

Response	Value	Frequency	Percent	Graph
Strongly agree	1.00	11	61.11	
Agree	2.00	4	22.22	100
Disagree	3.00	2	11.11	
Strongly disagree	4.00	0	0.00	80
N/A Dont know	5.00	1	5.56	Stronglyagree Disagree N/A Dont know Agree Strongly disagree
Total Valid		18	100.00	

25i. The workshop leader / tutor explained concepts clearly.

Value

1.00

2.00

3.00

4.00

5.00

Response

Agree

Disagree

Strongly agree

Strongly disagree

N/A Dont know

Total Valid

	Mean: 1.61
Percent	Graph
61.11	
27.78	100
5.56	
0.00	80
5.56	∞ 60
	40 -
	20
	0
	Stronglyagree Disagree N/A Dont know
	Agree Stronglydisægree

Frequency

11

5

1

0

1

18

100.00

25j. The workshop leader / tutor helped me develop more effective study strategies. Mean: 1.					
Response	Value	Frequency	Percent	Graph	
Strongly agree	1.00	12	66.67		
Agree	2.00	4	22.22	100	
Disagree	3.00	1	5.56		
Strongly disagree	4.00	0	0.00	80	
N/A Dont know	5.00	1	5.56	Stronglyagree Disagree NVA Dont know Agree Strongly disagree	
Total Valid		18	100.00		

26. Which of the following best describes you? *

26. Which of the following best desc	cribes yo	Mean: 1.44		
Response	Value	Frequency	Percent	Graph
ESL Student	1.00	13	72.22	
World Language Student	2.00	2	11.11	
None of the above	3.00	3	16.67	100
				80 60 40 20 ESL Student None of the above
				Scoudait Note of the above World Language Student
				V M IO LLA GOLGO COLLOIR
Total Valid		18	100.00	

27a. Listening and speaking are more difficult than writing and reading

Value

1.00

2.00

3.00

4.00

5.00

Frequency

5

7

3

1

0

16

Response

Agree

Disagree

Strongly agree

Strongly disagree

N/A Dont know

Total Valid

reading.	Mean: 2.00
Percent	Graph
27.78	
38.89	100
16.67	
5.56	80
0.00	60 - 40 - 20 - 0
	Stronglyagree Disagree N/A Dont know Agree Stronglydisagree
88.89	

 Missing
 2
 11.11

 Total
 18
 100.00

27b. Listening and speaking affect my self-confidence more than writing and reading.

Mean: 1.75

Response	Value	Frequency	Percent	Graph
Strongly agree	1.00	10	55.56	
Agree	2.00	2	11.11	100
Disagree	3.00	3	16.67	
Strongly disagree	4.00	0	0.00	80
N/A Dont know	5.00	1	5.56	60
				Strongly agree Disagree N/A Dont know Agree Strongly disagree
Total Valid		16	88.89	
Missing		2	11.11	
Total		18	100.00	

27c. Listening and speaking skills are necessary to achieve my academic or career goal.

Response	Value	Frequency	Percent	Graph
Strongly agree	1.00	11	61.11	
Agree	2.00	4	22.22	100
Disagree	3.00	1	5.56	
Strongly disagree	4.00	0	0.00	80
N/A Dont know	5.00	0	0.00	Strongly agree Disagree N/A Dont know Agree Strongly disagree
Total Valid		16	88.89	
Missing		2	11.11	
Total		18	100.00	

27d. The LSC provides important opportunities for me to practice oral communication skills in English. Mean: 1.69

Response	Value	Frequency	Percent	Graph
Strongly agree	1.00	9	50.00	
Agree	2.00	5	27.78	100
Disagree	3.00	1	5.56	
Strongly disagree	4.00	0	0.00	80
N/A Dont know	5.00	1	5.56	60
				40 20 Stronglyagree Disagree NVA Dont know Agree Stronglydisagree
Total Valid		16	88.89	
Missing		2	11.11	
Total		18	100.00	

Mean: 1.38

28a. My English skills (listening, speaking, grammar, writing, and/or reading) have improved.

28a. My English skills (listening, speaking, grammar, writing, and/or reading) have improved.				
Response	Value	Frequency	Percent	Graph
Strongly agree	1.00	7	38.89	
Agree	2.00	7	38.89	100
Disagree	3.00	0	0.00	
Strongly disagree	4.00	0	0.00	80
N/A Dont know	5.00	1	5.56	Strongly agree Disagree N/A Dort know Agree Strongly disagree
Total Valid		15	83.33	
Missing		3	16.67	
Total		18	100.00	

28b. I know more ways to improve my English skills (online resources, LSC programs, other De Anza resources, etc).

Mean:	2.	2	С
-------	----	---	---

Response	Value	Frequency	Percent	Graph
Strongly agree	1.00	5	27.78	
Agree	2.00	6	33.33	100
Disagree	3.00	2	11.11	
Strongly disagree	4.00	0	0.00	80
N/A Dont know	5.00	2	11.11	60
				Strongly agree Disagree N/A Dont know Agree Strongly disagree
Total Valid		15	83.33	
Missing		3	16.67	
Total		18	100.00	

Response	Value	Frequency	Percent	Graph
Strongly agree	1.00	5	27.78	
Agree	2.00	7	38.89	100
Disagree	3.00	2	11.11	
Strongly disagree	4.00	0	0.00	80
N/A Dont know	5.00	1	5.56	Strongly agree Disagree NVA Dont know Agree Strongly disagree
Total Valid		15	83.33	
Missing		3	16.67	
Total		18	100.00	

28d. My grades in my classes have improved.

Mean: 2.13

Response	Value	Frequency	Percent	Graph
Strongly agree	1.00	5	27.78	
Agree	2.00	7	38.89	100
Disagree	3.00	1	5.56	
Strongly disagree	4.00	0	0.00	80
N/A Dont know	5.00	2	11.11	60
				20 Strongly agree Disagree NVA Dont know Agree Strongly disagree
Total Valid		15	83.33	
Missing		3	16.67	
Total		18	100.00	

29a. My target language skills (listening, speaking, grammar, writing, and/or reading) have improved. Frequency

2

4

0

0

3

Value

1.00

2.00

3.00

4.00

5.00

writing, an	vriting, and/or reading) have improved. Mean: 2.78				
Percent	Graph				
11.11					
22.22	100				
0.00					
0.00	80				
16.67	60				
	40				
	20				
	0				
	Strongly agree Disagree	N/A Dont know			
	Agree Strongly di	sagree			
50.00					

		L	NO N	
Total Valid	9	50.00		
Missing	9	50.00		
Total	18	100.00		

29b. I know more ways to improve my target language (online resources, other De Anza resources, etc). Mean: 2.75

•				s, other De Ariza resources, etc). Weari. 2.75
Response	Value	Frequency	Percent	Graph
Strongly agree	1.00	1	5.56	
Agree	2.00	4	22.22	100
Disagree	3.00	1	5.56	
Strongly disagree	4.00	0	0.00	80
N/A Dont know	5.00	2	11.11	€0
				40
				20
				Stronglyagree Disagree N/A Dont know
				Agree Strongly disagree
Total Valid		8	44.44	
Missing		10	55.56	
Total		18	100.00	

Response

Agree

Disagree

Strongly agree

Strongly disagree

N/A Dont know

29c. I have more confidence in using my target language.

29c. I have more confidence in using my target language.			Mean: 3.00	
Response	Value	Frequency	Percent	Graph
Strongly agree	1.00	1	5.56	
Agree	2.00	3	16.67	100
Disagree	3.00	1	5.56	
Strongly disagree	4.00	1	5.56	80
N/A Dont know	5.00	2	11.11	Stronglyagree Disagree N/A Dont know Agree Strongly disagree
Total Valid		8	44.44	
Missing		10	55.56	
Total		18	100.00	

29d. My grades in my classes have improved

29d. My grades in my classes have improved.			Mean: 3.25	
Response	Value	Frequency	Percent	Graph
Strongly agree	1.00	0	0.00	
Agree	2.00	4	22.22	100
Disagree	3.00	1	5.56	
Strongly disagree	4.00	0	0.00	80
N/A Dont know	5.00	3	16.67	∞
				40
				20
				Stronglyagree Disagree N/A Dont know
				Agree Strongly disagree
Total Valid		8	44.44	
Missing		10	55.56	
Total		18	100.00	

32. What other Student Success Center servies did you use this quarter? * Check all that apply.

Mean: -

Response	Value	Frequency	Percent	Graph
Math Science and Technology Resource Center S43	1.00	3	16.67	100
Writing and Reading Center AT309	2.00	5	27.78	80
General Subjects Tutoring AT304	3.00	1	5.56	60
Academic Skills Center AT302	4.00	1	5.56	40
None	5.00	11	61.11	20
Total Valid		18	100.00	

Listening and Speaking Center Survey Responses

Question: 5. What did you like or dislike about weekly workshops?

Respondent	Response
2	I like Pronunciation and Uesful English.
3	It was able to ask any kinds of question even though very simple one. It also helped as a pre-study that I prepared for the coming next casses.
5	I like it and it's really fun.
6	I like conversation workshop.
7	If the instructors can keep all the workshop schedule, that will be much better.
8	I like news discussion and presentation skills
9	increase english skill
14	I like reading workshop and idiom workshop.
15	What I loved about weekly workshops was that I met many friends who didn't meet me in my class. I talked them so much through the workshops and befriended!
16	idioms
17	like
18	I like the ESL

Question: 6. Why did you not participate in weekly workshops?

Respondent	Response
1	Schedule of workshop didn't fit my schedule
4	I did not know about them.
10	I participated in grammar workshops.
13	Because I am in EWRT211 class.
17	yes, I could participate every week.

Question: 7. Do you have a good idea for a NEW workshop?

Respondent	Response
2	No, it was very well.
3	If De Anza has a budget to improve there for international students, it is gonna be very helpful to make 'those specifc devided rooms' sure from noises because lots of students are using in there, and even though there partitions exisrs, it still has too much noises that each of rooms students & tutor cannot focus on what they are doing. Because of purpose of its room as called 'LSC' I prefer to install more better partition to devide each rooms clearly than now.
5	Not yet.
6	Academic writing expression workshop. Or academic vocabulary workshop.
7	Set some permanent instructor for the workshops.
8	Though grammar is really important in written skills, I would like to know how to avoid grammar mistakes that international students usually use in oral english.
9	outside workshop when weather is well.
17	Maybe workshop can add some more interesting topic. Like food , travel.

Question: 10. Please add any positive or negative comments you may have about the ESL 251 Support Workshops.

Respondent	Response
2	It was very good!

Question: 10. Please add any positive or negative comments you may have about the ESL 251 Support

Workshops.

Respondent	Response
3	As I mentioned above, partition would be the most important part.
6	It helped me a lot. Especially, my grade.
8	It helps me a lot. Especially in improving my grade in ESL 251.
10	no

Question: 13. Please add any positive or negative comments you may have about the ESL 253 Support Workshops.

Respondent	Response
3	Also same as above about partition.
8	I finally understand how adjective clause works.
10	no

Question: 15. What did you like or dislike about tutoring?

Respondent	Response
2	l like .
3	I was allowed to speak and listen to each others including tutor, and we were able to practice & get correction from tutor. This is the most important purpose of LSC I think and I am satisfied perfectly instead of partition.
4	Like-it helped me in my class. Dislike-more topic suggestions from my tutor would have been helpful.
6	Tutors always help me writing, speaking, and reading. I like that.
8	l like it.
9	give some writing examples
14	I like practising speaking.
17	We can correct my pronunciation.

Question: 16. Why did you not participate in tutoring?

Respondent	Response
1	I couldn't make appointment because my schedule wasn't flexible.
7	No need.
13	Because I have the help from my instructor from EWRT211.
15	I didn't do it in this quarter but there was no strong reason. Maybe I felt satisfaction to talk during the worlshops.

Question: 18. What did you like or dislike about world language tutoring?

Respondent Response	
2	Good

Question: 20. What did you like or dislike about ESL software?

Respondent	Response
1	Some of computers didn't work
3	So important materials that I didn't know before, and it was free& unlimited practicing allowed to me. I liked it.
6	Software is good, but computer was really slow, so something I got frustrated.

Question: 21. Why did you not use ESL software?

Respondent	Response
2	I don't have time.
4	I did not know about it.
7	No time.
8	Don't have much time.
9	I think I can learn esl online too
14	Have no enough time.

Question: 24. Why did you not participate in Language Exchange?

Respondent	Response
1	I didnt have any time
2	I don't have time.
3	I havent had time for it becauae of too many classes I had to cover.
4	I was told it would not be easy to find someone to participate with.
7	The previous experiences is not good.
8	I don't know the details about Language Exchange program.
9	I want use english fluently first.
14	Have no enough time.

Question: 30. How did the LSC programs and/or resources (Language Exchange, computers, recording rooms, etc) help or not help you?

Respondent	Response
4	My tutor helped me do well in my class.
7	I didn't use them this quarter.
8	It helps me.
9	help me a lot
17	LSC programs help me

Question: 31. Overall, what did you like or dislike about the center?

Respondent	Response
3	Overall, I really satisfied at all kinds of services.
4	I liked that my tutor helped me in my class. I disliked that the front office staff was loud and disruptive of the tutoring sessions.
5	The staff is very nice.
6	People are kind and friendly, so the LSC is the best place in De Anza for me.
7	I like the opportunities I can get to practice my English. I don't like those instructors who are not existed in their workshops, are not on time in the workshops, claim themselves as a volunteer and talk what they want. Their unreliable affected my schedule very much.
8	l like it!
9	like the center
14	I like the center.
15	This is my individual opinion, so not common maybe, but the lightning in LSC rooms are poor for my eyes to study by myself at the desk. But don't forget, I love your atmosphere in LSC. I feel ease inside. Thanks for your all service for us!



Listening and Speaking Center (LSC) - Student Feedback

Please take a few minutes to complete the following survey. Your feedback will help us best meet your educational needs. Thank you!

NOTE: The questions specified by '*' are required.

1. <i>A</i>	Are you an international student? *
0	Yes
0	No
2. F	How did you find out about the Listening and Speaking center? * Friend
\circ	Instructor
\circ	Other
	structor -> Go to Question 3 ner answers -> Skip Question 3 and go to Question 4
Oth	
Oth	ner answers -> Skip Question 3 and go to Question 4
Oth	Ther answers -> Skip Question 3 and go to Question 4 Which instructor(s)? Check all that apply.
Oth	Ther answers -> Skip Question 3 and go to Question 4 Which instructor(s)? Check all that apply. EWRT/READ/LART instructor
Oth	Which instructor(s)? Check all that apply. EWRT/READ/LART instructor Speech instructor
Oth	Which instructor(s)? Check all that apply. EWRT/READ/LART instructor Speech instructor World language class instructor
Oth	Which instructor(s)? Check all that apply. EWRT/READ/LART instructor Speech instructor World language class instructor Anderson, Elaine
Oth	Which instructor(s)? Check all that apply. EWRT/READ/LART instructor Speech instructor World language class instructor Anderson, Elaine Betlach, Marcy
Oth	Which instructor(s)? Check all that apply. EWRT/READ/LART instructor Speech instructor World language class instructor Anderson, Elaine Betlach, Marcy Boerner, Karen
Oth	Which instructor(s)? Check all that apply. EWRT/READ/LART instructor Speech instructor World language class instructor Anderson, Elaine Betlach, Marcy Boerner, Karen Carobus, Patricia

Cooper, Susan
Culver, Matthew
Dodd, Elizabeth
Dubarry, Michele
Dunlap, Kathleen
Flores, Kathy
Goodwin, Mary Ellen
Gray, Zena
Hamilton, Webster
Heistein, Gloria
Himes, Gretchen
Ifft, MaryAnne
Kohnhorst, Lisa
Lam, Clara
Lee, Charles
Lee, Andrea
Leung, Kai-Cheon
Madigan, Julie
Marchiano, Michelle
Marianetti, Noel
Marin, Maria
Molino-Torres, Alejandro
Newman, Cheri
Norman, Craig
Oman, Andrew
Ormeno, Valerie
Pekkain, Janell
Peng, Cynthia
Poggi, Claudine
Ruumet, Marika
Sklyar, Angelina
Thistlethwaite, Ann
Thot-Johnson, Iris

☐ Topalovic, Jasmina
☐ Tracey, Iva
☐ Wong, Letty
☐ Yee, Linda
Questions about LSC Weekly Workshops
4. Did you participate in weekly workshops (conversation, idioms, vocabulary, etc) in the Listening and Speaking Center this quarter? $*$
© Yes
C No
Yes -> Go to Question 5 and skip Question 6 NO -> Skip Question 5 and go to Question 6
5. What did you like or dislike about weekly workshops?
6. Why did you not participate in weekly workshops?
7. Do you have a good idea for a NEW workshop?
▼ ★ ►

Questions about ESL 251 Support Workshops

8. Did you participate in any of the ESL 251 Support Workshops (Pronunciation Skills, Presentation Skills, and/or Listening Skills) in the Listening and Speaking Center this

quarter? *								
YesNo								
Yes -> Go to Questions 9 and 10 No -> Skip Questions 9 and 10, and go to Que	stion 11	ι.						
9. How did the workshop help or not help you?								
	Strongl ^s agree	^y Agree	Disagree	Strongl ^o disagre				
9a. It helped me improve my study habits.	0	0	0	0	0			
9b. It helped me improve my grade in ESL 251.	0	0	0	0	0			
9c. It helped me improve my grades in other classes.	0	0	0	0	0			
9d. It helped me understand the class materials (lecture, textbook, and assignments) in ESL 251.	0	0	0	0	0			
9e. It helped me improve the skills I was hoping to improve (pronunciation, presentation, or listening).	0	0	0	0	0			
9f. Overall, I was pleased with the workshop.	0	0	0	0	0			
10. Please add any positive or negative comments you may have about the ESL 251 Support Workshops.								
Questions about ESL 253 Support Workshops								
11. Did you participate in any of the ESL 253 Support Clause, and/or Sentence Variety) in the Listening a								
C Yes C No								

Yes -> Go to Questions 12 and 13 No -> Skip Questions 12 and 13, and go to Question 14.

12. How did the workshop help or not help you?

	Strongly agree	, Agree	Disagree	Strongl disagre	LIMBE
12a. It helped me improve my study habits.	0	0	0	0	0
12b. It helped me improve my grade in ESL 253.	0	0	0	0	0
12c. It helped me improve my grades in other classes.	0	0	0	0	0
12d. It helped me understand the class materials (lecture, textbook, and assignments) in ESL 253.	0	0	0	0	0
12e. It helped me improve my English grammar.	0	0	0	0	0
12f. It helped me improve my writing skills in English.	0	0	0	0	0
12g. Overall, I was pleased with the workshop.	0	0	0	0	0

13.	Please	add any	positive	or negative	comments	you may	have	about	the	ESL	253
Sup	port W	orkshops	5.								



Questions about LSC (ESL) Tutoring

14.	Did you	participate in	n ESL tutoring	in the Listening	and Speaking	Center this of	quarter? *
-----	---------	----------------	----------------	------------------	--------------	----------------	------------

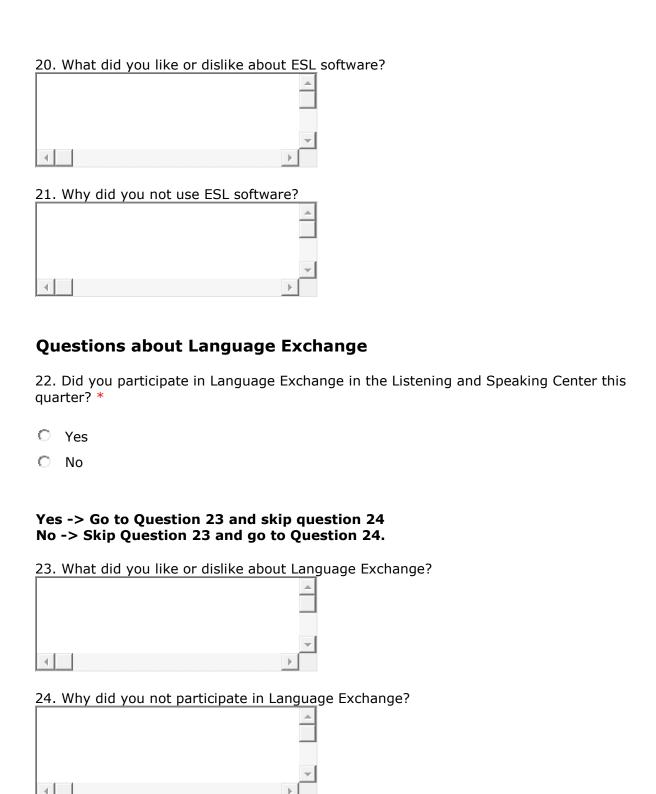
Yes

No

Yes -> Go to Question 15 and skip question 16 No -> Skip Question 15 and go to Question 16.

15. What did you like or dislike about tutoring?
16. Why did you not participate in tutoring?
Questions about World Langugae Tutoring
17. Did you participate in World Langugage Tutoring in the Listening and Speaking Center this quarter? *
C Yes C No
Yes -> Go to Question 18 No -> Skip Question 18 and go to Question 19.
18. What did you like or dislike about world language tutoring?
4
Questions about ESL Software
19. Did you use ESL software in the Listening and Speaking Center this quarter? *
C Yes C No

Yes -> Go to Question 20 and skip question 21 No -> Skip Question 20 and go to Question 21.



Questions about the Center and Staff

25. How did our staff help or not help you? *

	Strongly agree	Agree	Disagree	Strongly disagree	1 16 16 1		
25a. It was easy to register for different activities in the LSC (workshop, tutoring, and/or Language Exchange).	0	0	0	0	0		
25b. The staff was friendly and helpful.	0	0	0	0	0		
25c. The staff took the time to explain the services offered in the LSC.	0	0	0	0	0		
25d. The staff explained the policies and procedures for using other Student Success Center services (Skills workshop, writing and reading tutoring, etc).	0	0	0	0	0		
25e. The workshop leader / tutor was on time.	0	0	0	0	0		
25f. The workshop leader / tutor was willing to listen to my questions and concerns.	0	0	0	0	0		
25g. The workshop leader / tutor was patient.	0	0	0	0	0		
25h. The workshop leader / tutor helped me to identify my problem area.	0	0	0	0	0		
25i. The workshop leader / tutor explained concepts clearly.	0	0	0	0	0		
25j. The workshop leader / tutor helped me develop more effective study strategies.	0	0	0	0	0		
26. Which of the following best describes you? *							
C ESL Student							
World Language Student							
None of the above							
If you selected: ESL Student -> Go to Questions 27 and 28, and skip questions 29 and 30 World Language Student -> Skip Questions 27 and 28 and go to Questions 29 and 30 None of the above -> Skip Questions 27, 28 and 29 and go to Question 30. 27. Do you agree or disagree with the following statements? Strongly agree Disagree Strongly disagree Only Don't							
	agree	Agree	Disagree	disagree	Don't know		
27a. Listening and speaking are more difficult than writing and reading.	0	0	0	0	0		

27b. Listening and speaking affect my self-confidence more than writing and reading.	0	0	0	0	0
27c. Listening and speaking skills are necessary to achieve my academic or career goal.	0	0	0	0	0
27d. The LSC provides important opportunities for me to practice oral communication skills in English.	0	0	0	0	0
28. Overall, how did the LSC programs and/or reso software, and Language Exchange) help or not help you? After us	,	·	·	•	A S'
Language Exertange) help of hot help you. After as			Disagre		N/A,
28a. My English skills (listening, speaking, grammar, writing, and/or reading) have improved.	0	0	0	0	0
28b. I know more ways to improve my English skills (online resources, LSC programs, other De Anza resources, etc).	0	0	0	0	0
28c. I have more confidence in using English.	0	0	0	0	0
28d. My grades in my classes have improved.	0	0	0	0	0
29. Overall, how did the world language (French, Shelp or not help you? After using the world language tutoring:	panish, 3	Japanese	e, Russia	n, etc) tu	toring
	Strongly agree	^y Agree	Disagree	Strongly disagree	
29a. My target language skills (listening, speaking, grammar, writing, and/or reading) have improved.	0	0	0	0	0
29b. I know more ways to improve my target language (online resources, other De Anza resources, etc).	0	0	0	0	0
29c. I have more confidence in using my target language.	0	0	0	0	0
29d. My grades in my classes have improved.	0	0	0	0	0

30. How did the LSC programs and/or resources (Language Exchange, computers, recording rooms, etc)

